# CHAWTON GLOBAL EQUITY INCOME FUND

CHAWTON GLOBAL INVESTORS

31 January 2024

## **Investment Objective**

The Fund aims to provide a growing income stream and to grow capital over the long term (5 years or more). Each part of this objective will have equal weighting.



## **Investment Manager**

The Fund Investment Manager, Michael Crawford, successfully managed a global equity fund at a large U.S. multi-family office, doubling its value over 7 years to over \$6 billion. He has 26 years' experience and was previously a member of the very successful Deutsche Asset Management team.

## **Investment Philosophy**

The fund will be at least 80% invested in global equities. The Investment Manager will invest in a select (typically 20-50 holdings) portfolio of companies that exhibit high and sustainable returns on capital allowing the companies to both reinvest in the business for growth and provide a meaningful and growing dividend stream to be paid over time. In order to maximise the opportunity of identifying such companies, the Fund will invest in listed equities globally. The Manager believes that to sustain high returns over the long term, companies must adhere to responsible and sustainable investment principles.

#### **Cumulative Performance**

Cumulative performance	3 Months	6 Months	1 Year	3 Year	Since Launch*
WS Chawton Global Equity Income Fund B Acc GBP	11.5%	6.9%	11.1%	22.2%	52.0%
MSCI World TR GBP	10.7%	6.4%	13.1%	36.1%	63.5%
IA Global Equity Income	9.1%	4.6%	7.4%	29.6%	42.7%
Quartile	1	1	1	4	2

Past performance is not a reliable indicator of future results. The value of your investments and income derived can go down and you may not get back the money you invested.

## **Commentary**

The fund rose by 1.5% in January improving the cumulative three month gain to 11.5%. Since launch the fund has risen 52.0% with four months left before our fifth anniversary.

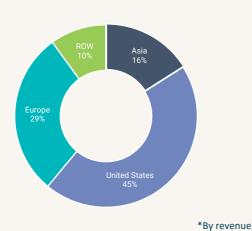
We have managed to eke out a better performance than our benchmark over the last 6 months but remain considerably behind it since inception. Remember though this is the MSCI World index which the Investment Association uses as a comparator for the global equity income sector as well as global equity funds.

We have considerably outperformed the MSCI World Quality Dividend index over the same period. That said over the long term we expect to do well against the former as losers as well as winners become apparent amongst the seven huge US companies that are driving its performance.

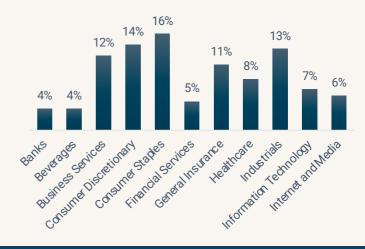
Portfolio companies started to report their results for 2023 during January. Whilst revenue growth has generally moderated following the sharp, price led post COVID rebound seen in 2022, margins improved. Geberit and P&G, experienced significant margin improvement as some input costs actually fell.

Semiconductor markets saw demand falling as the reaction to the extreme shortage of chips over COVID resulted in too much inventory subsequently. Texas Instruments, which supplies analog chips used in cars and industrial machinery, saw no turn in this trend. However, ASML, which supplies capital equipment to the sector, saw a burst on orders at the end of the year stemming from digital technology companies investing to expand their computing power through deploying general processing units (GPUs – powerful chips that underpin artificial intelligence advances).

## Geographic Breakdown



## **Sector Breakdown**



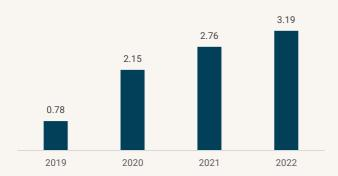




## **CHAWTON GLOBAL EQUITY INCOME FUND**



## **Income Distribution** (pence per share)



Source: Chawton Global Investors LLP (based on B Accumulation GBP Class)

## **Top Ten Positions**

Company	As percentage of portfolio
Next plc	5.3%
Procter & Gamble Co.	4.1%
Bloomsbury Publishing Plc	4.1%
Novo-Nordisk	4.1%
Atlas Copco	3.9%
The Home Depot	3.9%
Nestlé	3.7%
Relx	3.7%
Berkshire Hathaway	3.6%
Svenska Handelsbanken	3.6%

#### Discrete Performance

Discrete years	2019	2020	2021	2022	2023
WS Chawton Global Equity Income Fund B Acc GBP	9.3%	14.2%	18.2%	-8.3%	10.8%
MSCI World TR	8.6%	12.3%	22.9%	-7.8%	16.8%
IA Global Equity Income	7.0%	3.2%	18.7%	-1.2%	9.2%
Quartile	1	1	3	4	2

Past performance is not a reliable indicator of future results. The value of your investments and income derived can go down and you may not get back the money you invested.

#### **How to Invest**

WS Chawton Global Equity Income is available as an OEIC and it is also suitable to include in stocks and shares ISAs and SIPPS. You can buy shares in the fund by visiting the following website: <a href="https://www.waystone.com/waystone-fund-services-uk-limited/ws-chawton-investment-funds/">https://www.waystone.com/waystone-fund-services-uk-limited/ws-chawton-investment-funds/</a>, or through various third parties including Hargreaves Lansdown, James Hay, Aegon, Transact, Barclays Wealth and AJ Bell.

### **Fund Information**

UK OEIC (UCITS) Type of scheme Launch date 21 May 2019 **Total Net Assets** £16.4 M Comparator Benchmark MSCI World Index Number of Holdings GBP(£) **Base Currency** Classes B,C (£,\$,€) 12 noon (UK Bus. Days) Dealing and valuation Year End 31 December Dividend XD dates 01 Apr. Jul. Sep. Dec Dividend pay dates Last FY Div. payments 31 May. Aug. Nov. Feb. IA Sector Global Equity Income Custodian Northern Trúst ACD Waystone Fund Services Fund PE (Morningstar) 18.6x Fund Yield (Morningstar) 2.6%

#### **Minimum Investments**

Class B Shares £1,000 Class C Shares £500,000

## **Management Fees**

Class B Shares 0.90% Class C Shares 0.60%

### Ongoing Charge Figure

Class B Shares 1.12% Class C Shares 0.82%

#### ISIN Codes

	Class B GBP INC	GB00BJ1GY073
	Class B GBP ACC	GB00BJ1GXX37
	Class B EUR INC	GB00BJ1GY180
	Class B EUR ACC	GB00BJ1GXY44
	Class B USD INC	GB00BJ1GY297
,	Class B USD ACC	GB00BJ1GXZ50
	Class C GBP INC	GB00BJ1GY636
	Class C GBP ACC	GB00BJ1GY305
	Class C EUR INC	GB00BJ1GY743
	Class C EUR ACC	GB00BJ1GY412
	Class C USD INC	GB00BJ1GY859
	Class C USD ACC	GB00BJ1GY529

Risks: As a concentrated equity portfolio of typically less than 50 stocks the fund may involve higher volatility and therefore higher risk for those with shorter term investment time horizons (under 5 years). The value of an investment and the income from it can fall as well as rise as a result of market and currency movements and you may not get back the amount originally invested. You should therefore regard your investment as long term. Details of the risk factors are included in the fund's prospectus available at https://www.waystone.com/waysto ne-fund-services-uk-limited/wschawton-investment-funds/

WS Chawton Global Equity Income is a sub-fund of the WS Chawton Investment Funds ICVC. Full details of the WS Chawton Investment Funds including risk warnings are published in the WS Chawton Funds Prospectus, the WS Chawton Funds Supplementary Information Document (SID) and the WS Chawton Investment Funds Key Investor Information Documents (KIIDs) which are available on request or at www.waystone.com/waystone-fund-services-uk-limited/ws-chawton-investment-funds/. Every effort is taken to ensure the accuracy of the data used in this document but no warranties are given. Chawton Global Investors LLP is authorised and regulated by the Financial Conduct Authority No. 825467. Waystone Fund Services UK Ltd is authorised and regulated by the Financial Conduct Authority No. 190293.

MSCI: The MSCI information may only be used for your internal use, may not be reproduced or redisseminated in any form and may not be used as a basis for or a component of any financial instruments or products or indices. None of the MSCI information is intended to constitute investment advice or a recommendation to make (or refrain from making) any kind of investment decision and may not be relied on as such. Historical data and analysis should not be taken as indication or guarantee of any future performance analysis, forecast or prediction. The MSCI information is provided on an "as is" basis and the user of this information assumes the entire risk of any use made of this information. MSCI, each of its affiliates and each other person involved in or related to compiling, computing or creating any MSCI information (collectively, the "MSCI Parties") expressly disclaims all warranties (including, without limitation, any warranties of originality, accuracy, completeness, timeliness, non-infringement, merchantability and fitness for a particular purpose) with respect to this information. Without limiting any of the foregoing, in no event shall any MSCI Party have any liability for any direct, indirect, special, incidental, punitive, consequential (including, without limitation, lost profits) or any other damages. (www.msci.com).





